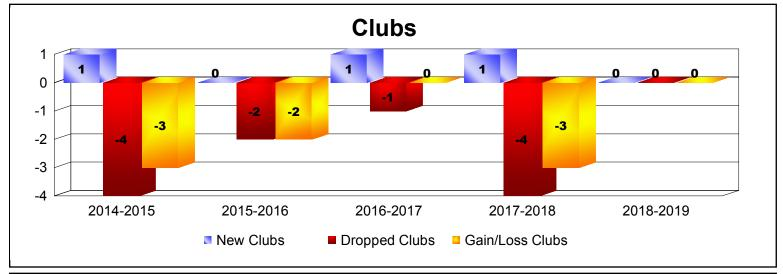
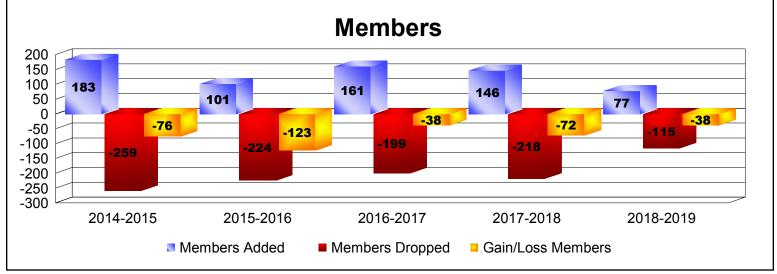
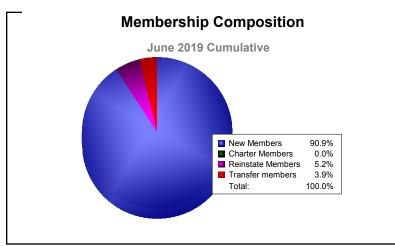
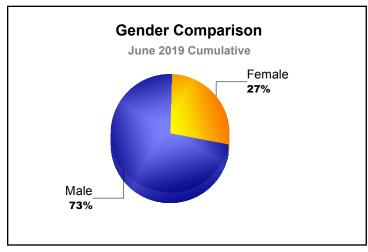
District 16 N As of June 2019 Cumulative

Year	New Clubs	Dropped Clubs	Gain/ Loss Clubs	New Members	Charter Members	Reinstate Members	Transfer Members	Total Member Added	Total Members Dropped	Gain/ Loss Members
2014-2015	1	-4	-3	149	30	4	0	183	-259	-76
2015-2016	0	-2	-2	90	1	5	5	101	-224	-123
2016-2017	1	-1	0	121	25	10	5	161	-199	-38
2017-2018	1	-4	-3	89	26	28	3	146	-218	-72
2018-2019	0	0	0	70	0	4	3	77	-115	-38
Average	1	-2	-2	104	16	10	3	134	-203	-69









MBR0065 Page 1 of 1 10/3/2019 3:10:06PM